Art and Local Painting

design

Autumn 1 2022

Class Lynher

We began by learning about two different Cornish artists and looked at some of their paintings. We then looked further and used questions to help us discuss what we were seeing.

I found it interesting that Sue Read did waves crashing on to the beach not a calm sea.

The pictures from Alfred Wallace looked like they had been in half.



















We evaluated our trial pieces and then chose which artist we were going to do our final piece in the style of. We then started our piece, thinking about what we might need to layer next week.

You had to choose the colours carefully as too light or dark could ruin the picture.



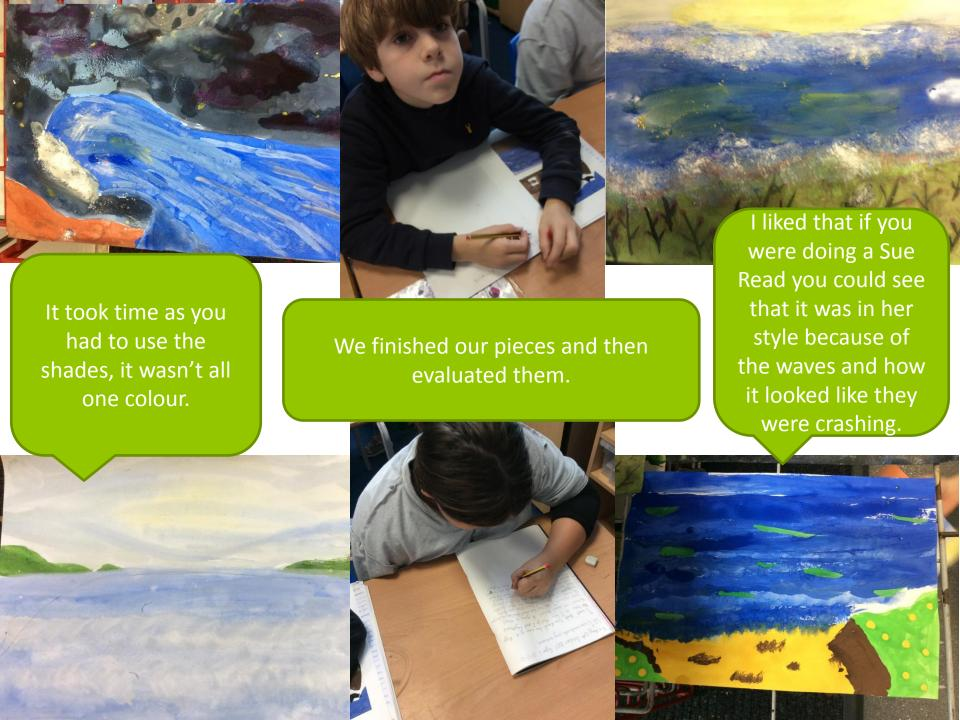













Art

FLE Y5/6

Local Painting

Personal Development

Children understand that there are local celebrated artists
Real life jobs it links to – artist, graphic designer,





What I have learnt before:

To use water <u>colours</u> and poster paint

Artists use different inspiration

Forever facts

Artists may use their local area for inspiration

Powder paint can be mixed to make different tones

There are celebrated local artists for example: Alfred Wallis and Sue Read

Skills


I can combine a range of colours, tints, tones and shades

I can evaluate my own and others work

I can refine my work to move towards an end point

I can work with care and precision towards an end point

Exciting Books



Our Endpoint

To paint in the style of a Cornish artist using powder paint

Subject Specific Vocabulary

media	different materials used by artists
refine	make minor changes so as to improve
tint	a shade or variety of a colour
tone	the quality of brightness of a colour
shade	a slight degree of difference between colours
blend	to combine or mix materials so they become indistinguishable from each other
colour mixing	the procedure for mixing colours together to effect changes of colour