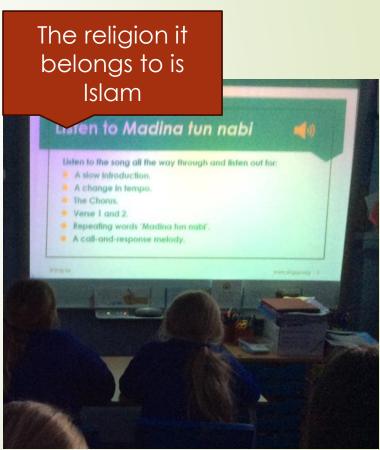
## Music

Lynher Spring 1 2024

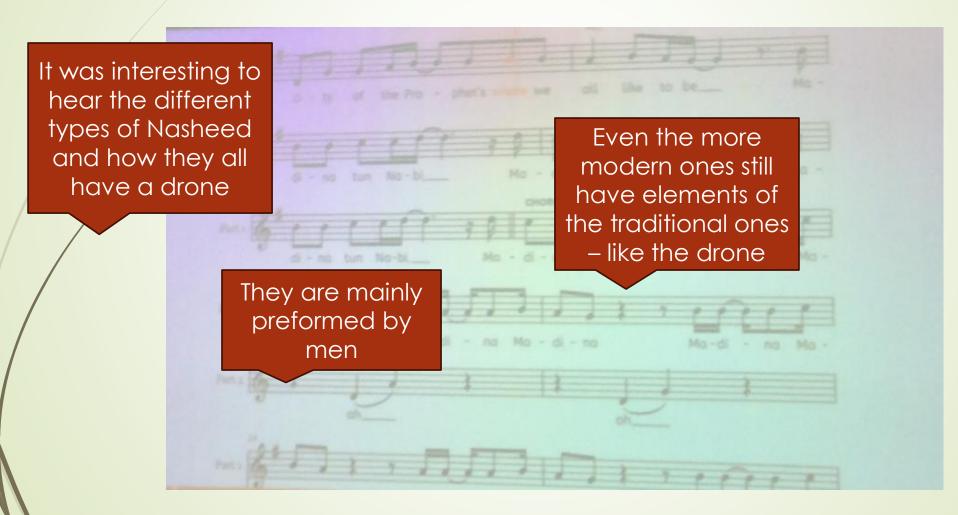
Nasheed

# We had to get to know the song and where it came from.





# We learnt about the different types of Islamic music and other styles of Nasheeds




# We had to learn the verse and use a drone to accompany the Nasheed

Keeping the drone in time was difficult at first as you needed to come in on 1, then stop for 2,3,4



We alternated
the singing
around the
classroom to
make it sound
more traditional





We used our tuned instruments with the appropriate notes and a drone to accompany the song.





#### Music

### **FLE Y5/6**

### What is a Nasheed?

### Personal Development

Children understand how culture has helped to develop music Children will gain a sense of enjoyment in learning about music and be able to offer their own opinion



#### What I have learnt before:

I have explored the inspiration for some types of music

I have used a rhythm accompaniment

#### Forever facts

A Nasheed is a song connected to the Islamic faith

A drone is a note or chord that is held continuously throughout most of a piece of music

#### Skills

I can improvise over a drone


I can sing a song in two parts with expression

I can play a drone to accompany singing

I can sing a round

I can listen and copy back simple rhythmic and melodic patterns

### **Exciting Books**



#### Our Endpoint

I can sing a Nasheed and develop an accompaniment

### Subject Specific Vocabulary

vocal decoration	a singer decorates a word by adding notes to the tune
pitch	how high or low a musical note is
structure	the arrangement or order of the parts of a song
texture	the effect of the different layers of sound in a piece of music
melody	a series of notes creating a distinctive and memorable sequence (often called the tune)