

Class Tamar Geography What's it like in Whitby? Summer 2 2022

We identified where in the UK Whitby is located. We learned that it is in North Yorkshire next to the North Yorkshire Moors. We then plotted Whitby and our local area onto our own map.

Whitby is right by the sea, just like us!



Using images of Whitby, we looked at what the landscape is like. We then compared the physical geography of Whitby to our local area.

There are a lot of similarities but Whitby is definitely bigger and has more things for tourists to see.

What Is the Landscape Like 🗚 in Whitby?

What Is the Landscape Like in Whitby?

Rivers, lakes

What do you notice about the landscape in Whitbu?






What do you notice about the

landscape in Whitby?



What Is the Landscape Like in Whitby?






Areas of high ground Agriculture Public Transport **Employment**

We learnt about how land is used in Whitby. We used Google maps to help us look for different land use; we were all able to identify its major features.

On the edges of Whitby there is more agriculture. Near the middle there is more housing.

How Can Land Be Used?







agricultural

industrial



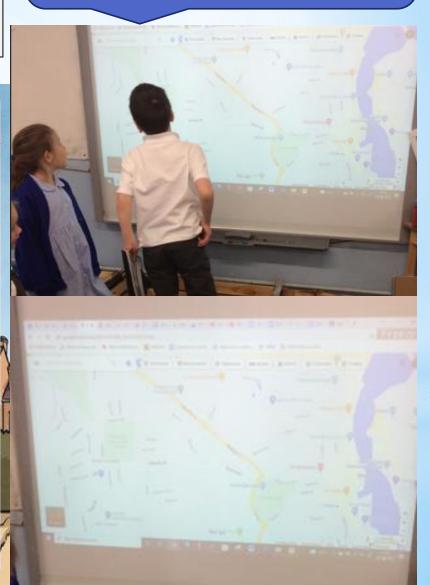




housing

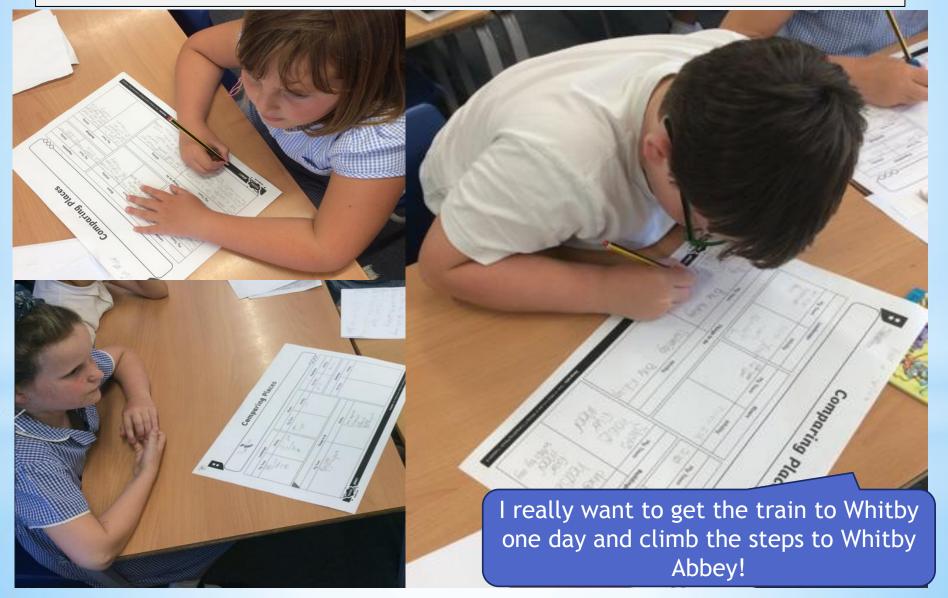


retail





To finish our unit we worked in small groups to collate together everything we had learnt about Whitby. We then compared this to our local area and presented to each other.



Geography

FLE Y3/4

What's it like in Whitby?

What I have learnt before:

I know how to compare aspects of life in different time periods by learning about polar explorers.





Forever Facts

Whitby is a coastal town in North Yorkshire. It is close to the North Yorkshire Moors National Park.

The town is built on two sides of the river Esk and is very popular with tourists.

Whitby is famous for its beach, fishing, lifeboat station, clifftops, harbour, pier, swing bridge and moors.

Whitby is also famous for Gothic style Abbey. This is the setting for part of the Dracula story.

Skills

Understand the different uses of different places

Understand that different places may have similar / different characteristics and give reasons for these

Use atlases which show physical and human features.

Exciting Books

Warlock Whitby

Subject Specific Vocabulary

abbey agriculture	A church where monks or nuns used to live. The farming of crops or animals.
gothic style	Stone structure, sharp pointed spires and pointed arches.
harbour	An area of water where boats are kept that is protected from waves and currents.

Our Endpoint

pier

I can compare the physical and human features of Whitby with those of the area I live in.

Culture Capital: develop their knowledge of places and environments, as well as their understanding of the diversity of different societies and cultures. This helps them to become responsible global citizens who understand how people and environments interact.

boats.

A structure built out into the water for

people to walk along and get on and off