Clay Designs

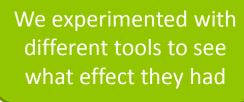
Summer 2021

Class Lynher





We learnt how to join clay together using slip and by scoring.











When we came to paint the tiles we had made last week we found that some of our joining techniques were more successful than others. We thought about why.


We enjoyed mixing colours for our portraits.







We researched shaped egg cups. Then we came up with three ideas of our own.



We thought about the techniques we had learnt and what had been successful when choosing the one to make.















We are really proud of our egg cups.













Forever facts

I know that pinch and coil pots are both clay vessels

I know that you can join clay by scoring and using slip

Skills


I can explore a material

I can combine techniques

I can choose which techniques to use in my final piece

I can work with care and precision

Exciting Books



Our Endpoint

I can make a decorative clay egg cup

Subject Specific Vocabulary

	Trans.
slip	clay mixed with water
portraitur	the art of painting or taking portraits
clay	a material formed by nature and found in the earth
coiling	to construct pottery by rolling out clay in thin ropes to build a form
pinch pot	small vessel made by manipulating clay by hand

SMSC

Spiritual – children will gain a sense of awe and wonder through aesthetic appreciation